

# **College Going & Career Technical Education Update**

Board Meeting December 10, 2020 Agenda Item No. 9.1

Vincent Harris, Chief Continuous Improvement and Accountability Christina Espinosa, Director of Guidance and Counseling Linda Kingston, Director of Master Scheduling/CTE Every system is perfectly designed to get the results that it gets

#### SCUSD CORE VALUE

We recognize that our system is inequitable by design and we vigilantly work to confront and interrupt inequities that exist to level the playing field and provide opportunities for everyone to learn, grow and reach their greatness.

#### **SCUSD GUIDING PRINCIPLE**

All students are given an equal opportunity to graduate with the greatest number of postsecondary choices from the widest array of options

### National Context

The University of California extended the application deadline to December 4<sup>th</sup> and the California State University System extended the application to December 15<sup>th</sup>

"Overall enrollment at public two-year colleges fell 9.5% in the fall term, according to the National Student Clearinghouse Research Center. Enrollment by first-year students plummeted 18.9%, indicating that some people who weren't yet on the path to a degree are sidestepping it entirely right now" (Melissa Korn, Wall Street Journal, Nov 2020)

• https://www.wsj.com/articles/tumbling-community-college-enrollment-highlights-pandemics-broad-impact-11606064400

"Common Application reports declines of 8 percent. Applications for first-generation students and those eligible for fee waivers are down 16 percent" (Scott Jaschick, Inside Higher Ed, Nov 2020)

• https://www.insidehighered.com/admissions/article/2020/11/16/college-applications-are-decreasing

"According to the National College Attainment Network's FAFSA tracker, just 24% of Texas seniors have filled out the vital Free Application for Federal Student Aid as of Nov. 20, a 14.6% decline compared to the same time last year." (Kate McGee, Texas Tribune, Dec 2020)

https://www.texastribune.org/2020/12/01/texas-fafsa-colleges-enrollment/

"The number of students who have completed the Free Application for Federal Student Aid, or FAFSA, is down even more sharply — a 16% drop from the same period last year." (Megan Cerullo, CBS News, Nov 2020)

• https://www.cbsnews.com/news/college-applications-down-low-income-students/

### Impact of Higher Education Partners Data Exchange MOU







AGREEMENT GOVERNING THE RELEASE OF PERSONALLY IDENTIFIABLE STUDENT INFORMATION BY THE SACRAMENTO CITY UNIFIED SCHOOL DISTRICT FOR THE PURPOSE OF EVALUATING POSTSECONDARY SUCCESS OF SACRAMENTO CITY UNIFIED SCHOOL DISTRICT STUDENTS AT

#### THE LOS RIOS COMMUNITY COLLEGE DISTRICT, THE CALIFORNIA STATE UNIVERSITY, SACRAMENTO, THE UNIVERSITY OF CALIFORNIA, MERCED AND THE UNIVERSITY OF CALIFORNIA, DAVIS

Given when personally delivered or mailed by first class registered mail, return receipt requested, or via overnight delivery addressed to the parties at agreed upon addresses

> Jorge A. Aguilar, Superintendent Sacramento City Unified School District

Date

1/1/17

12/211 Date





Brian King, Chancellor Los Rios Community College District

Robert Nelsen, President California State University Sacramento

Dorothy Leland, Chancellor University of California, Merced

Adela De La Torre, Vice Chancellor University of California, Davis

12/11/17 Date

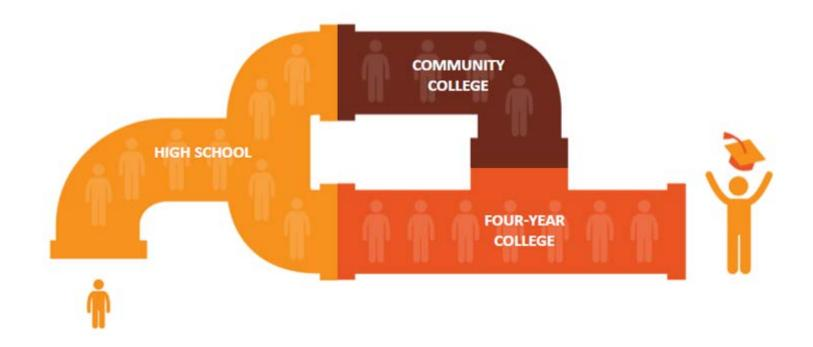


Date

12/11/17



- Fundamental gap between accountability in K-12 and higher education
- "Pipeline" of neither segment incentivized to "fit" together
- The "fit" is only brought about by the will to intentionally collaborate



"The reward structures in higher education are such that working with K-12 is generally viewed as service, which traditionally receives less 'credit' for promotion and tenure than do teaching and research. For those working in K-12, there is often little understanding of how to connect better with higher education, and there are few rewards for doing so." (Moore et al., 2015)

# **Changing Conditions in the Present**

Data Exchange Elements

- Application Data
- Enrollment Data
- Course Completion Data Date Exchange Dates
- California State University Sacramento
  - 11/12, 11/19,12/3
- Los Rios Community College District
  - TBD
- UC Davis
  - 11/19
- UC Merced
  - TBD

Fall Cycle

- Regular and Early Admission
- FAFSA Window

Winter Cycle

• FAFSA Window

Spring Cycle

- SIR
- FAFSA
- Matriculation

Summer Cycle

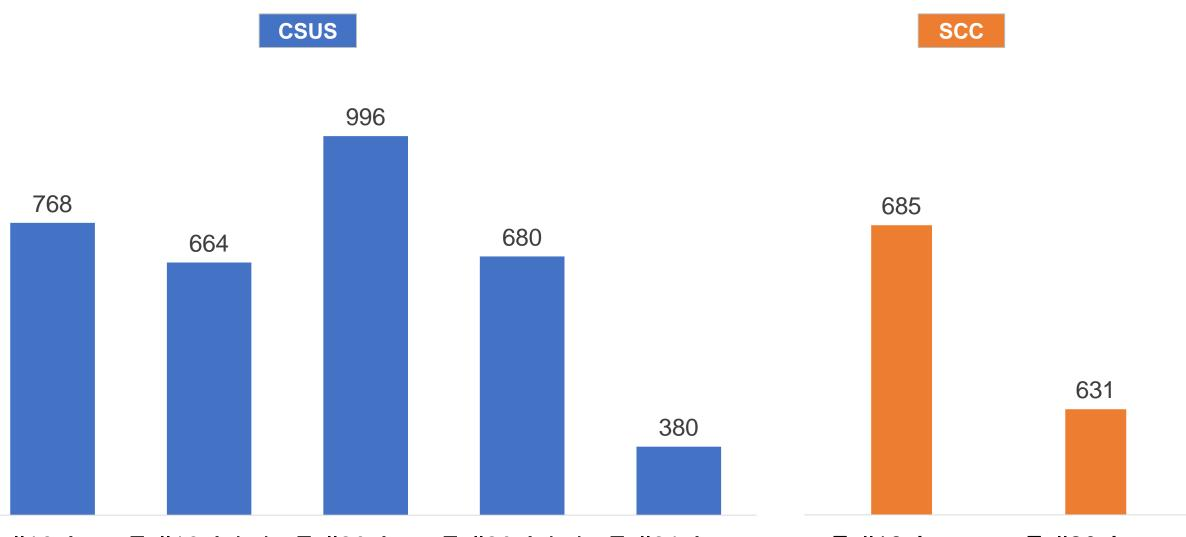
- Housing
- Enrollment

#### Graduation Rate, A-G Completion, FAFSA Trends

	Cohort Graduation Rate							
2016-2017	2017-2018		2018-2019		2019-2020* (Estimated Rate)			
81.40%	84.75%	84.75%		84.82%		85.1%		
	A-G Rate							
2016-2017	2017-2018		2018-2019		2019-2020* (Estimated Rate)			
44.50%	50.54%		50.82%		51.1%			
	FAFSA Rate							
2016-2017	2017-2018	201	8-2019 2019-202		20	4 Year Growth		
47.43%	64.76%	68	3.61%	76.38%	28.95 percentag points			

\*\*2019-2020 cohort graduation and A-G rates are only an estimation and are based on an internal calculation which does not match that of the state which controls for true cohort size. Based on data pull from July 2020. Embargoed data to be released on 12/11/2020.

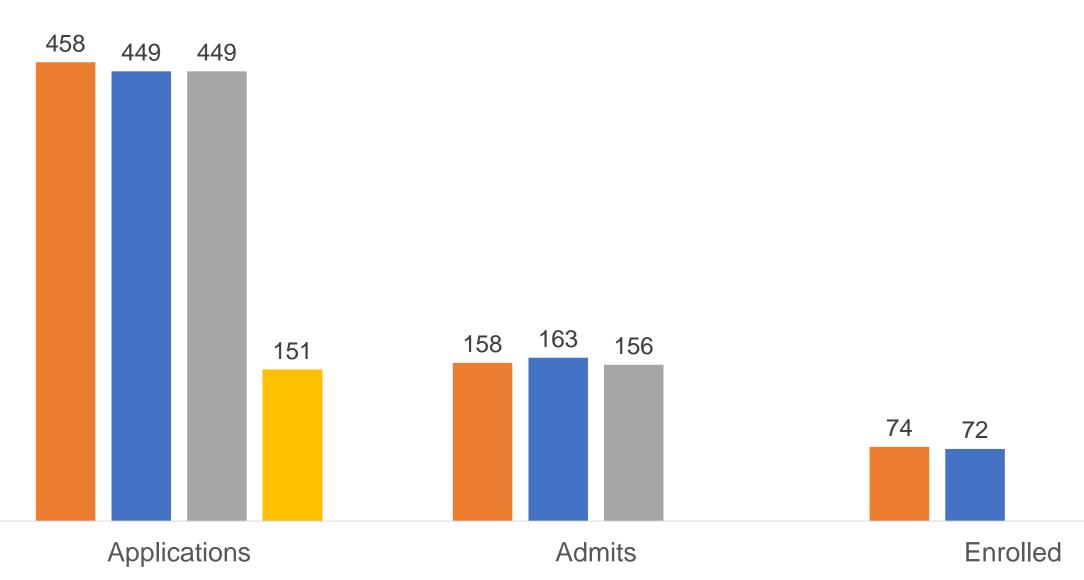
Complete Applications and Admits for Sac State and Sac City




Fall19 Apps Fall19 Admits Fall20 Apps Fall20 Admits Fall21 Apps

Fall19 Apps Fall20 Apps

#### SCUSD Senior Students Who Applied, Were Admitted and Enrolled to UC Davis Fall 2018 Fall 2019 Fall 2020 Fall 2021



#### Individualized Analysis of Student Academic Data to Identify College Eligibility Matches for each Sac City Unified 12th grade Student



We encourage you to consider applying to the campuses below by the **November 30th deadline.** 

University of	UC Berkeley, UC Los Angeles, UC Davis, UC Irvine, UC San Diego, UC Santa Barbara, UC Merced, UC					
California (UC)	California (UC) Riverside, UC Santa Cruz					
	Cal Poly San Luis Obispo, CSU Fullerton, CSU Long Beach, CSU San Diego, Cal Poly Pomona, CSU					
California State	Fresno, CSU Los Angeles, CSU Monterey Bay, CSU Northridge, CSU Sacramento, CSU San					
University	Bernardino, CSU San Francisco, CSU San Jose, Cal Maritime, CSU Bakersfield, CSU Channel Island,					
(CSU)	CSU Chico, CSU Dominguez Hills, CSU East Bay, CSU Humboldt, CSU San Marcos, CSU Sonoma, CSU					
	Stanislaus					

Please consider applying to private colleges and universities. For more information about the varied admission requirements for California private colleges/universities, please visit <a href="http://www.aiccu.edu/">http://www.aiccu.edu/</a>.

As of August 2018, your academic profile reflects the following:

Metrics	Results	Recommendations
HS Graduation Credits Completed	260	Students need 225 credits in specific subject areas to graduate. Review your current course schedule and expected spring semester course enrollment to ensure graduation requirements will be met by the end of the academic year.
On-Track for Graduation	Yes	Review your academic records to confirm that you are on track for graduation. On track status for Graduation considers all courses passed with a D or better. Continue to focus on your academic excellence.
UC/CSU GPA	3.45	In calculating the GPA for admission consideration, UC uses all UC-approved "a-g" courses a student took between the summer before 10th grade through the summer following 11th grade. In calculating the GPA for admission consideration, CSU uses all approved a-g courses completed after grade 9.
A-G Units Completed	22.00	To be considered for UC/CSU admission, you must complete 15 yearlong high school courses with a grade of C or better by the end of senior year; for UC specifically, at least 11 of them prior to your senior year. Units completed include current A-G course enrollment with the assumption that A-G coursework will be passed with a grade of C or better.
SAT	Math: 630 EBRW: 600	Consider retaking the SAT/ACT by December to improve your score and increase the probability of admission to more competitive campuses.
College	Math: No Score	No Early Assessment Program (EAP) Math score on file. You may be required to take Math support classes if you decide to enroll at a CSU campus. More information about exemption criteria will be available in the spring semester.
Readiness	English: No Score	No Early Assessment Program (EAP) English Language Arts score on file. You may be required to take English support classes if you decide to enroll at a CSU campus. More information about exemption criteria will be available in the spring semester.
AP/IB/Honors Courses	6.50	UC and CSU grants credit for Advanced Placement examinations on which a student scores a 3 or higher, and International Baccalaureate examinations with a score of 4 or higher.

# CSU/UC A-G Individualized College and Career Academic Plan

	a b		C		d		е		f		g			
	HISTORY/SOCIAL SC.		ENGLISH MATHEMATICS		105	LABORATORY SCIENCE		OTHER LANGUAGE		VISUAL AND PERF ARTS		COLLEGE PREP ELECTIVE		
	2 years requ	uired	4 years re	quired	3 years requ	ired	2 years	required	2 years n	equired	1 year r	equired	1 year re	quired
					INTEGRATED MATH 1 (0.25) INTEGRATED MATH 1 (0.25)	C B								
ŏ					INTEGRATED MATH 1 (0.25) INTEGRATED MATH 1 (0.25)	B B								
	H WORLD CIV 1P	A			Mathematics I (V)	٧	MOLECU BIO 1P	A	1 LV JAPANESE 1P	A				
9	H WORLD CIV 2P	В	H LIT/COMP 2P H LIT/COMP 1P	B A	INTEGRATED MATH II PLUS 2P INTEGRATED MATH II PLUS 1P Mathematics I (V)	A A V			1 LV JAPANESE 2P	A				
	H WORLD CUL 1P	c	H WORLD LIT 1P H WRT SKLS P	B	INTEGRATED MATH III PLUS 1P	A	CHEMISTRY 1P	A	2 LV JAPANESE 1P	A				
10	H WORLD CUL 2P	D	H WORLD LIT 2P	A	INTEGRATED MATH III PLUS 2P	В	CHEMISTRY 2P	A	2 LV JAPANESE 2P	A			H CRIT THINK 1P	D
	H US HIS 1HP	вн	H AM LIT 1HP	A H	AP CALC AB 1	в н	AP PHYSICS 1 1P	ВН	3 LV JAPANESE 1P	A				
11	H US HIS 2HP	вн	H AM LIT 2HP	A H	AP CALC AB 2	A H	AP PHYSICS 1 2P	ВН	3 LV JAPANESE 2P	A				
	AP GOVPOL US 1	ΡH	AP ENGL LIT 1	РH	AP CALC BC 1	PH			4 LV JAPAN 1HP	P	CERAMIC ART 1P	P	MODERN ECON P	P
12	H US/W GV 2HP	P	AP ENGL LIT 2	РН	AP CALC BC 2	РH			4 LV JAPAN 2HP	P	CERAMIC ART 2P	Ρ		
Total	3.5	3.00	4.5	3.86	6.0	3.69	2.5	4.00	4.0	4.00	1.0	0.00	<b>0</b> .5	1.00
IStar	UC/CSU GPA : 3.45 UC/CSU Units : 22.00		Units Taken : 15.50		Has D or F : Yes		CSU Eligible : Yes				On Track	:Yes 🔱		

OTE: (\*) V=Validation | Gourse Nome=Course has been successfully repeated | Course Name=Received D or F in course | H=Honors | SS1=Summer School Session 1 | SS2=Summer School Session 2 | P=Course in progress

			A C A D E MIC INFOR UC/CSU Ontrack : ONTRACK UC/CSU GPA : 4.20 A-G GPA : 4.28 A-G Unit Taken : 20.0 A-G Unit Missing : 0.0	MATION	COURSE OPT OU	T + Add
CALIFORNIA	ATION DASHBOARD	Applied GPA Greater than 3.0? SAT/ACT? Eligible? Exempt from ELM? Exempt from Early Start Program? Admitted? Paid Early Start ? Registered for Orientation? Paid for Orientation? Submitted FAFSA?	YES YES YES - Meet minimum requirement YES - EAP Math Ready , AP , SAT YES - EAP ELA Ready , AP , SAT YES NO NO NO NO NO NO NO NO NO NO NO NO NO	Applied GFA Greater than 3.0? SAT/ACT? Eligible? Admitted Exempt from AWPE? N Registered for AWPE? N Submitted FAFSA?		Applied YES Admitted NO SIR NO

# Summary of Support Services

**College Information Workshops** include representatives from colleges and universities sharing information about their particular segment and provide a general overview of the actual application submission process **One on One Assistance** include Counselors or higher ed partners supporting students individually

School	Site level virtual college information workshops/One on One assistance
American Legion	2
Health Professions	40
CK McClatchy	170
Capital City	4
<b>Carver School of Arts</b>	16
Hiram Johnson	34
JF Kennedy	18
Kit Carson	15
Luther Burbank	30
Rosemont	42
Sac Accelerated	2
New Tech	5
<b>School of Engineering &amp; Sciences</b>	6
The MET	40
West Campus	4

### Partnerships

Youth Development Partnership

- Hired 5 part-time college mentors
- Supported 2020 graduates during the fall, spring, and summer of 2020 with college applications, matriculation, FAFSA
- Currently supporting the class of 2020-2021 with college applications, FAFSA, etc.

### California Colleges (CCGI)

Trained all Youth Development staff, college access partners, and after school service providers

#### University of California Personal Insight Questions

• Offered workshops during the ThanksGiving holiday to support students draft their Personal Insight Questions (43 completed)



# CK McClatchy Case Study

#### Access

- Counselors are available to students at varied times and through many means: phone, email, zoom, text messages, remind, Google Classroom
- Counselors are using a variety of ways to convey information- YouTube, Google Classroom, Zoom, Infinite Campus

Analysis

 Counselors are looking at data multiple times per week to begin communication with students (attendance, graduation on track, FAFSA numbers, College App numbers)



# CK McClatchy Case Study

Communication

Counselors are communicating with a variety of school invested members. ie. teachers to go
into Zoom classes and work on CCGI or connect with students that have not checked in,
Student Support and our Parent Liaison for attendance numbers, etc. Counselors are adding
several points of contact attempts to their logs to reach out to students.

#### Collaboration

 Counselors are working with as many groups as possible within our virtual campus to reach out to students. Working with teachers to create CCGI schedules, working with the College & Career Center to create helpful lunchtime workshops, working with Student Support on COST needs.

Results: One of the highest attended Cash 4 College Workshops in the area, 40% completion of CCGI classes in whole classroom settings, one of the highest attended Personal Insight Question Workshops in the district (17 students on the day before Thanksgiving), Steady increase in FAFSA submissions, Graduation rate increase, UC/CSU Application rate increase

### **Career Technical Education Front load**

The work of Guidance & Counseling /Master Scheduling has now integrated with College & Career Readiness

**CTE Pathway:** is a sequence of two or more CTE courses within a student's area of career interest. Pathways are designed to connect high school classes to college, industry certifications, and/or a career.

High School	Total Number of Pathways	Total Number of Participants
American Legion	3	110
Health Professions	1	192
CK McClatchy	2	159
Hiram	4	510
John F Kennedy	4	701
Luther Burbank	4	394
New Tech	3	215
Rosemont	4	529
SES	1	318
West	1	139
Total	27	3267

# **Career Technical Education Front load**

#### **CTE Technical Terms**

- CTE Completers are defined as students completing a CTE pathway that is a minimum of 300 hours and passing the capstone course with a C- or better
- CTE Concentrators are defined as a student who has completed the concentrator course (the course required prior to a student taking the capstone course within an industry pathway)
- CTE Non-Concentrator Participants are defined as a student who has taken one CTE course (not the concentrator qualifying course)

#### 2019-2020 CTE Outcomes

- 1,155 Concentrator courses completed, an increase of 281 courses over the 2019-2020 academic year.
- 333 Completers, an increase of 110 courses over the 2019-2020 academic school year.

#### **Career Technical Education Presentation planned for winter 2021**