LEATAATA FLOYD E.S. TELE-CENTER UPGRADE PROJECT

Guidepost Solutions, LLC -Chicago:

2 Prudential Plaza 180 North Stetson Avenue Suite 2025 Chicago, IL 60601 312.291.9788

Guidepost Solutions, LLC -Dallas 19111 Dallas Parkway Suite 170 Dallas, TX 75287 469.568.0300

ELEMENTARY SCHOOL 401 MCCLATCHY WAY SACRAMENTO, CA, 95818

EDUCATION INTERCOM AND **CLOCK SYSTEM REPLACEMENT**

Project Number: 0148-464 Date: 05/19/2023



Guidepost Solutions, LLC -Honolulu: 55 Merchant Street

Suite 1440 Honolulu, HI 96813 808.206.7127

Guidepost Solutions Limited -London:

Central Court 25 Southampton Buildings London WC2A 1AL, United Kingdom +44 776 870 4968

Guidepost Solutions, LLC -Los Angeles:

707 Wilshire Boulevard Suite 3850 Los Angeles, CA 90017 213.624.9000

HEADQUARTERS: 260 Madison Avenue Third Floor New York, NY 10016-2401 212.817.6700

Guidepost Solutions, LLC -Walnut Creek:

2121 N California Blvd Suite 800 Walnut Creek, CA 94596 510.268.8373

Guidepost Solutions, LLC -Miami:

One Southeast Third Avenue Suite 1720 Miami, FL 33131 786.350.2700

Guidepost Solutions, LLC -San Francisco: 315 Montgomery Street

San Francisco, CA 94104

10th Floor


415.616.8822

Guidepost Solutions, LLC -Singapore:

1 Fusionopolis Place #03-20 Galaxis (West Lobby) Singapore 138522 +65 6809 1286

Guidepost Solutions, LLC -Washington, DC:

1130 Connecticut Avenue NW Suite 520 Washington, DC 20036 202.499.4330

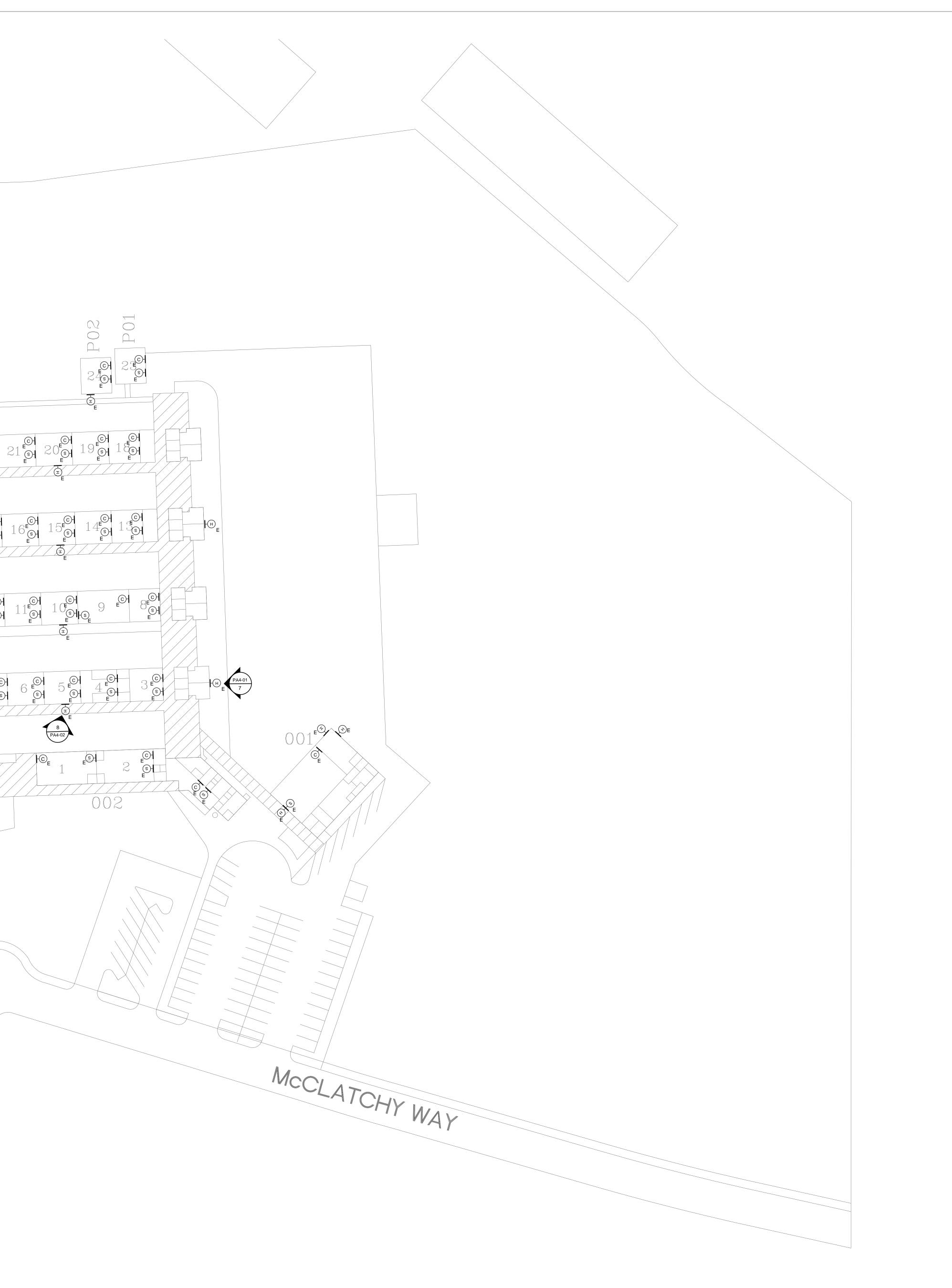


	PUBLIC ADDRESS DEVICE AND WIRING LEGEND							
SYMBOLS	DESCRIPTION	NOTES						
E t	EQUIPMENT CABINET. WALL-MOUNTED. EXISTING.							
HCS	COMBINATION CLOCK-SPEAKER PANEL. INTERIOR. WALL-MOUNTED	(1) CAT 6 UTP. WHITE						
H	SPEAKER. EXTERIOR. WALL-MOUNTED 70V.	(1) 18-2 UNSHIELDED TWISTED PAIR WITH JACKET						
HC,	CLOCK. WALL-MOUNTED. EXISTING							
I S _E	SPEAKER. WALL MOUNTED. EXISTING.							
HH _E	HORN SPEAKER. EXTERIOR. WALL MOUNTED. EXISTING.							

SHEET INI	ET INDEX				
Sheet Number	Number Sheet Title				
PA0.0	COVER SHEET				
PA0.1	PA ELECTRONICS LEGEND & SHEET INDEX				
PA2.0.1	PA ELECTRONICS OVERALL DEVICE DEMO SITE PLAN				
PA2.0.2	PA ELECTRONICS OVERALL INTERIOR DEVICE PLAN				
PA2.0.3	PA ELECTRONICS OVERALL EXTERIOR DEVICE PLAN				
PA3.1	PA ELECTRONICS SINGLE LINES MDF ROOM				
PA3.2	PA ELECTRONICS SINGLE LINES IDF ROOM 1				
PA3.3	PA ELECTRONICS SINGLE LINES IDF ROOM 2				
PA3.4	PA ELECTRONICS SINGLE LINES IDF ROOM 3				
PA3.5	PA ELECTRONICS SINGLE LINES IDF ROOM 4				
PA4.1	PA ELECTRONICS DETAILS				
PA4.2	PA ELECTRONICS DETAILS				






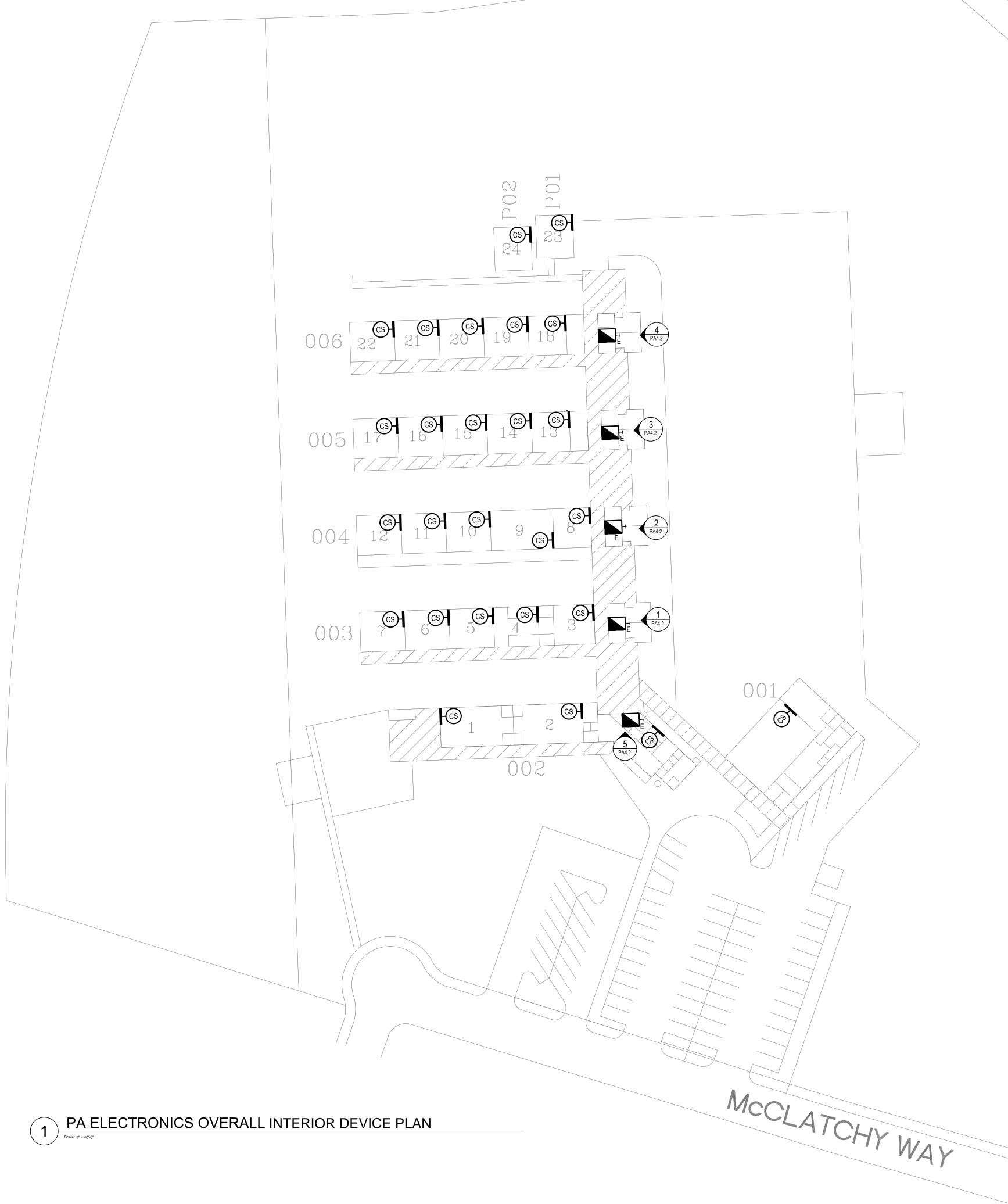


GENERAL NOTES

- 1 REMOVE ALL EXISTING ANALOG WALL CLOCKS
- 2. REMOVE ALL EXISTING PUBLIC ADDRESS SPEAKERS AND
- CABLING 3. DISPOSE OF ALL EQUIPMENT, CABLING AND CONNECTORS USING APPROVED METHODS FOR EQUIPMENT CONTAINING HAZERDOUS
- MATERIALS.
- 4. PATCH AND PAINT TO MATCH ALL LOCATIONS WHERE SPEAKER WAS MOUNTED TO A VISIBLE SURFACE.
- 5. UNINSTALL EXISTING TELECENTER SYSTEM IN MDF AND REUSE EQUIPMEMT CABINET.

KEYNOTES





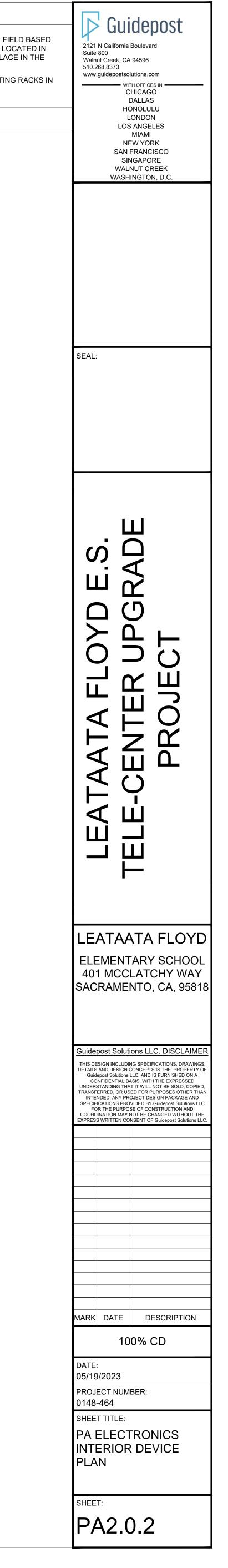
GENERAL NOTES

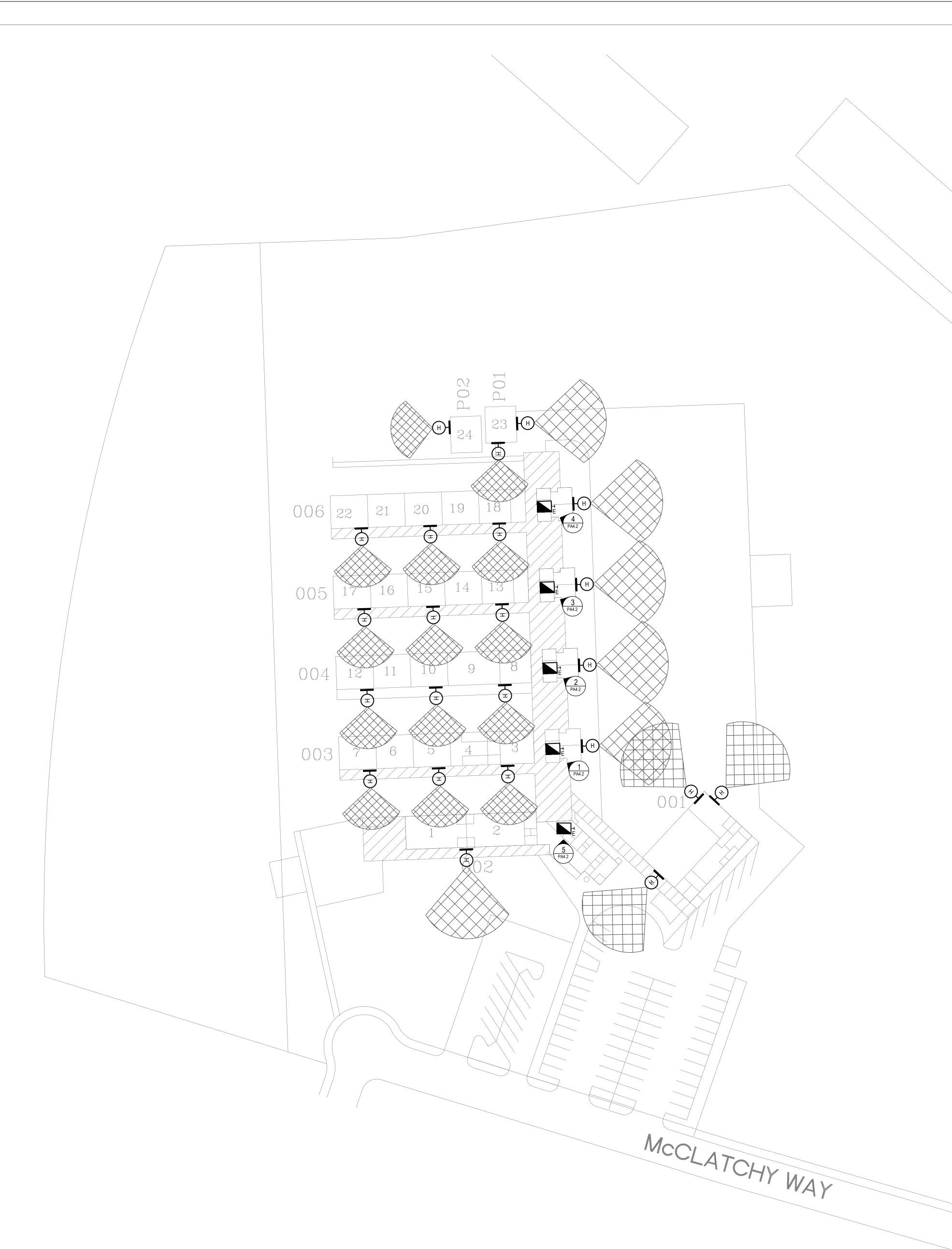
- . FINAL DEVICE LOCATIONS TO BE DETERMINED IN FIELD BASED ON CONDITIONS. WHERE AN EXISTING DEVICE IS LOCATED IN THE SAME AREA, THE NEW DEVICE SHOULD REPLACE IN THE SAME LOCATION IF POSSIBLE.
- 2. INSTALL ALL NEW HEADEND EQUIPMENT IN EXISTING RACKS IN MDF AND IDFs.

KEYNOTES

SET SPEAKER LEVEL AT 10 to 12dB ABOVE MEASURED AMBIENT SOUND LEVEL AT CENTER OF TARGETED COVERAGE AREA

- SPEAKERS SHALL BE SEPARATE ZONE AS FOLLOWS:
- 1. ADMINISTRATION BUILDING 2. INTERIOR SPEAKERS
- 3. INTERIOR SPEAKERS
- 4. EXTERIOR SPEAKERS 5. EXTERIOR SPEAKERS






GENERAL NOTES

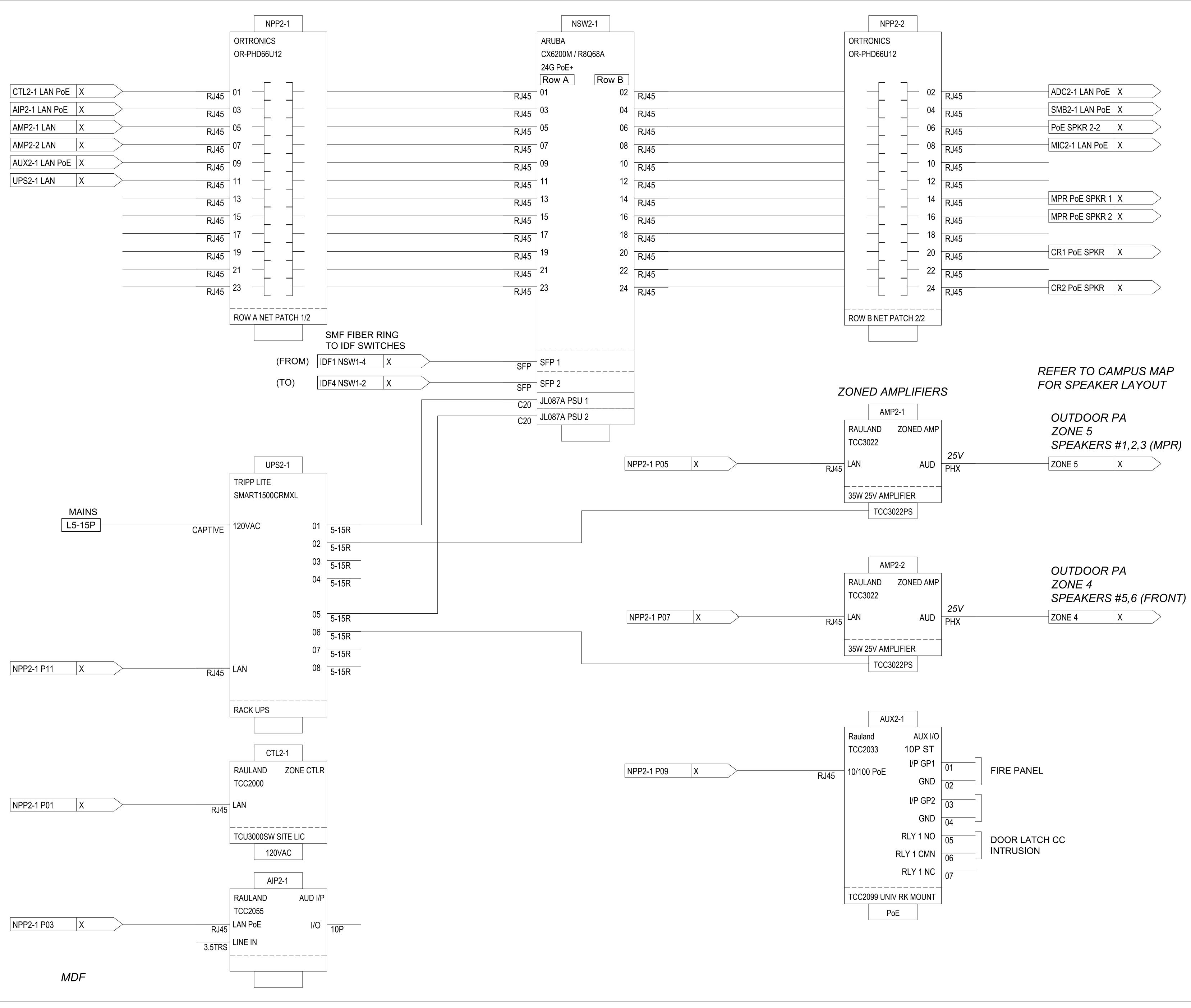
1. FINAL DEVICE LOCATIONS TO BE DETERMINED IN FIELD BASED ON CONDITIONS. WHERE AN EXISTING DEVICE IS LOCATED IN THE SAME AREA, THE NEW DEVICE SHOULD REPLACE IN THE SAME LOCATION IF POSSIBLE.

KEYNOTES

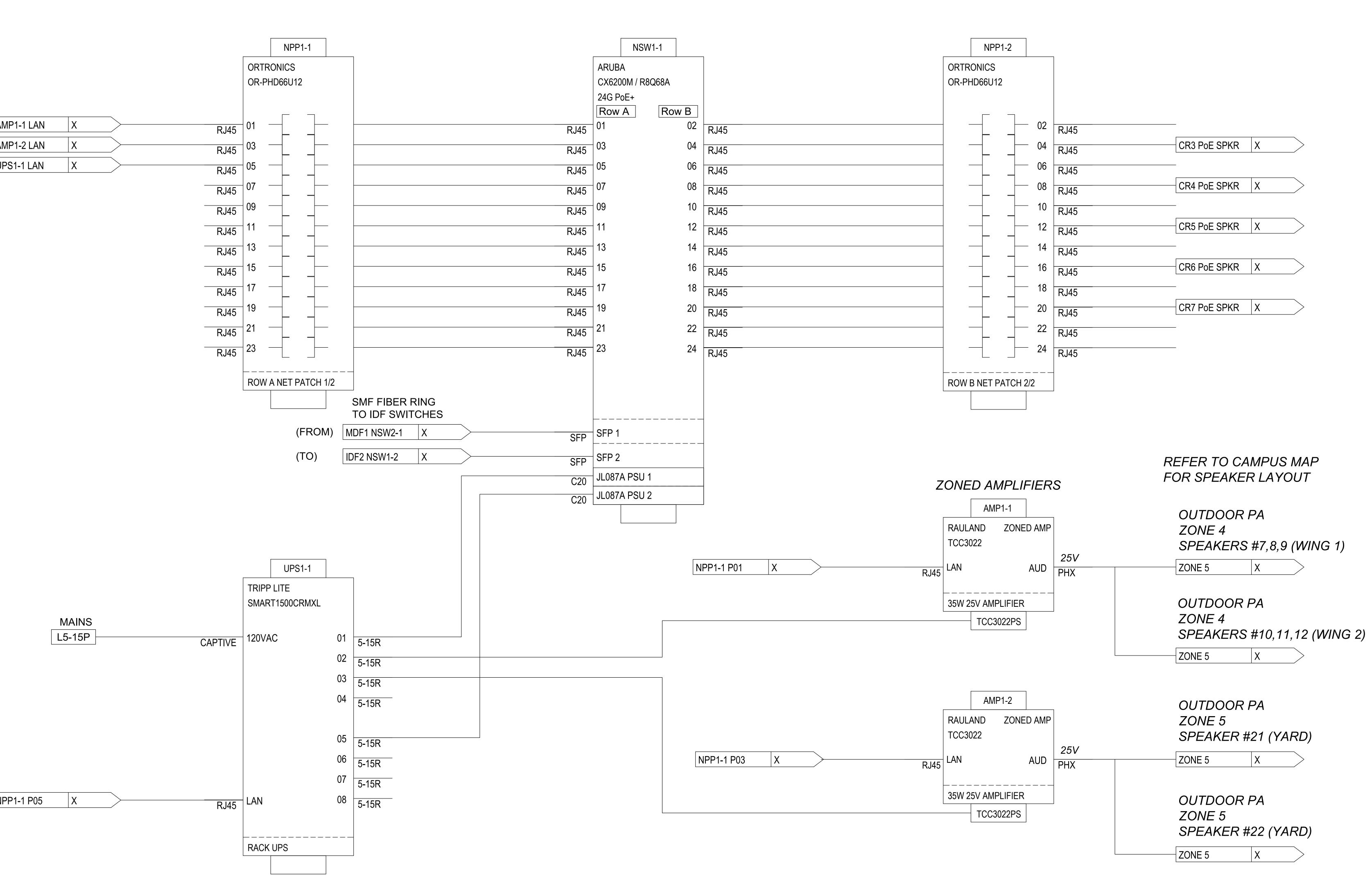
SET SPEAKER LEVEL AT 10 to 12dB ABOVE MEASURED AMBIENT SOUND LEVEL AT CENTER OF TARGETED COVERAGE AREA

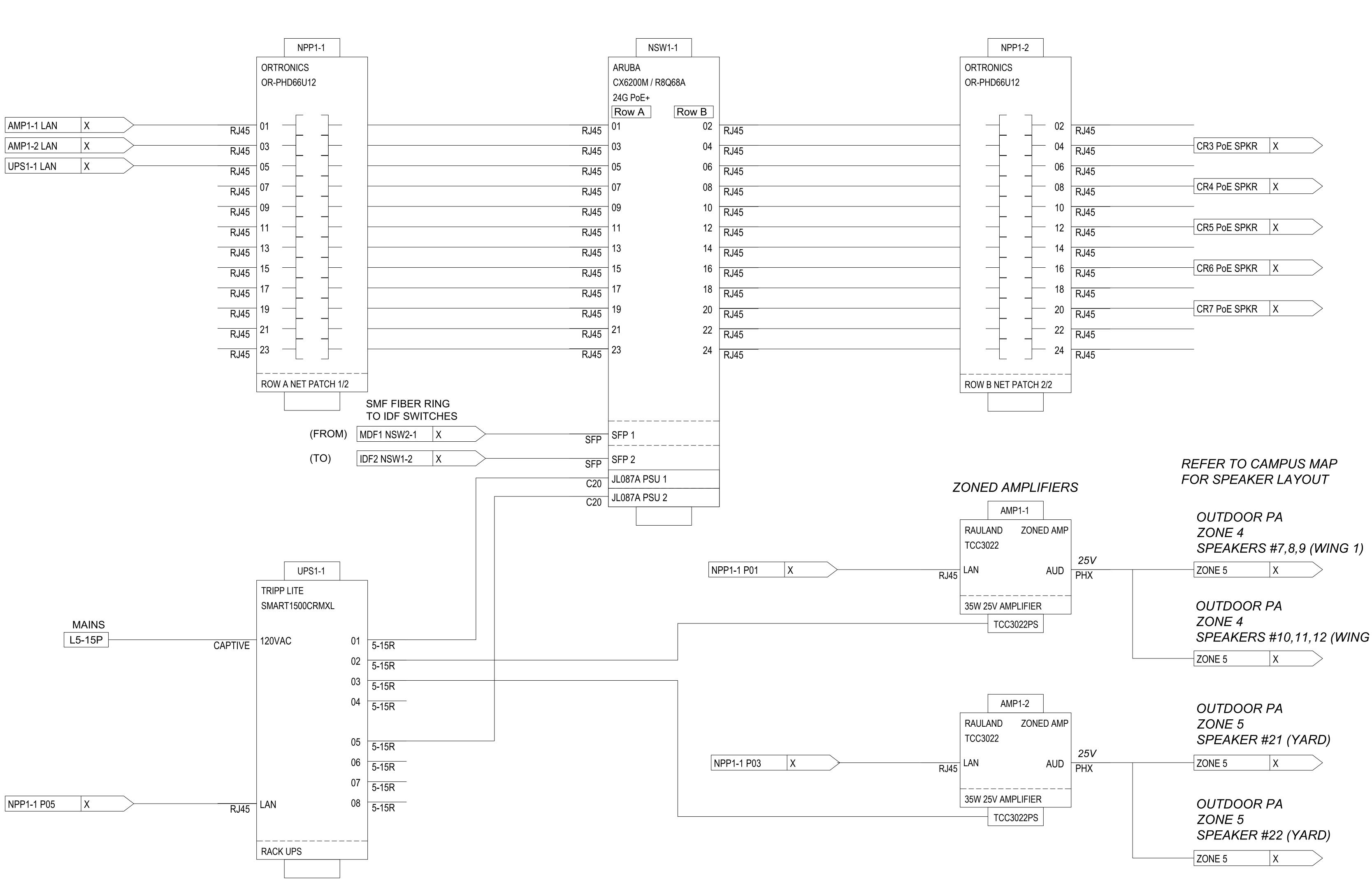
- SPEAKERS SHALL BE SEPARATE ZONE AS FOLLOWS:
- 1. ADMINISTRATION BUILDING 2. INTERIOR SPEAKERS
- 3. INTERIOR SPEAKERS
- 4. EXTERIOR SPEAKERS 5. EXTERIOR SPEAKERS





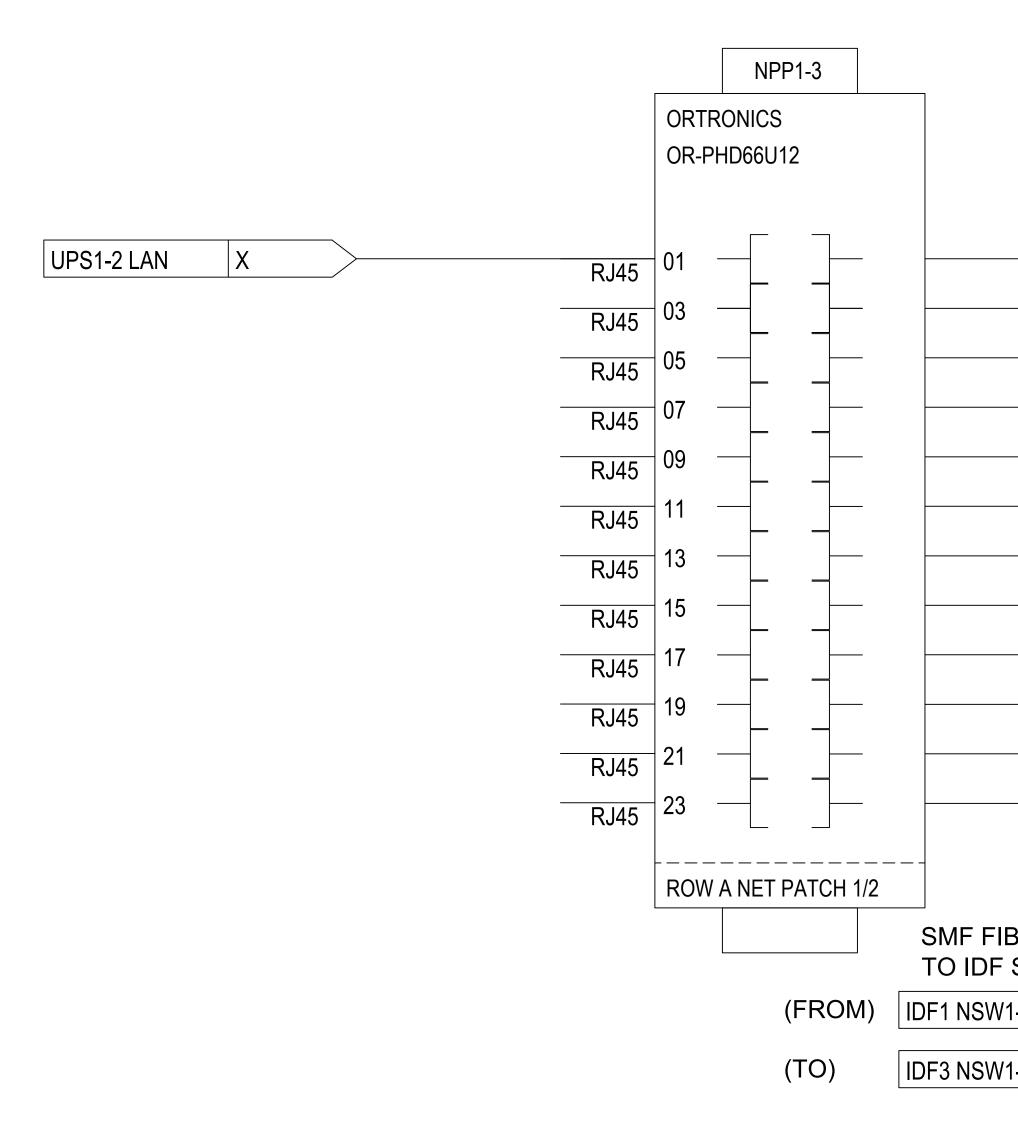


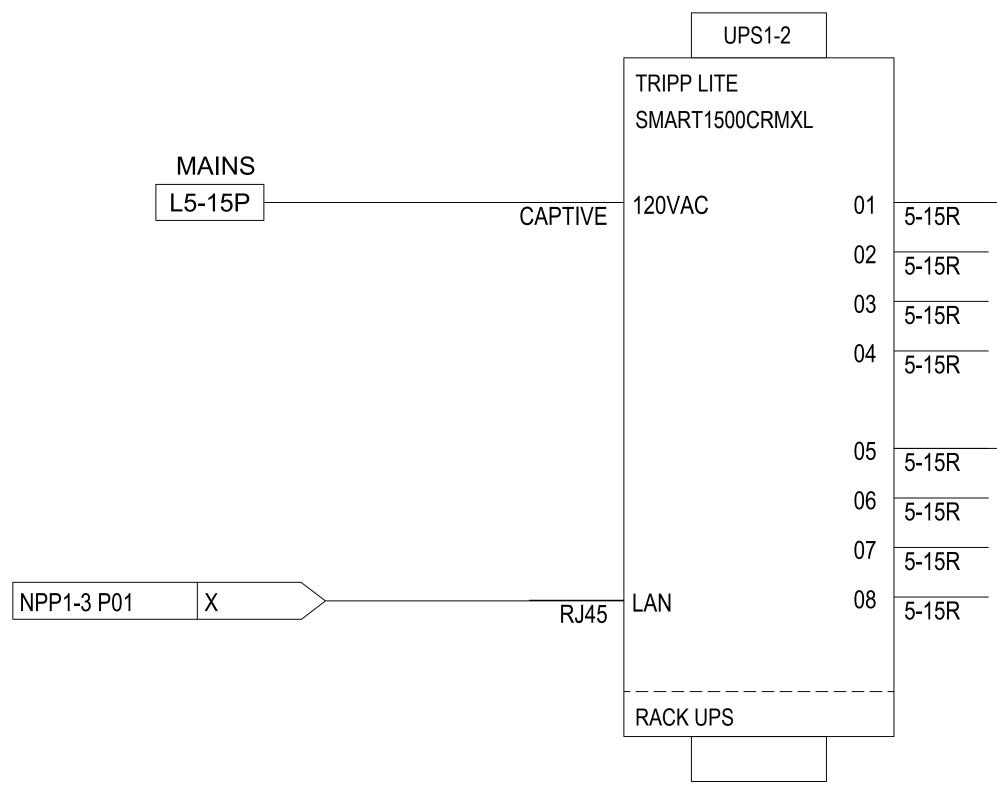






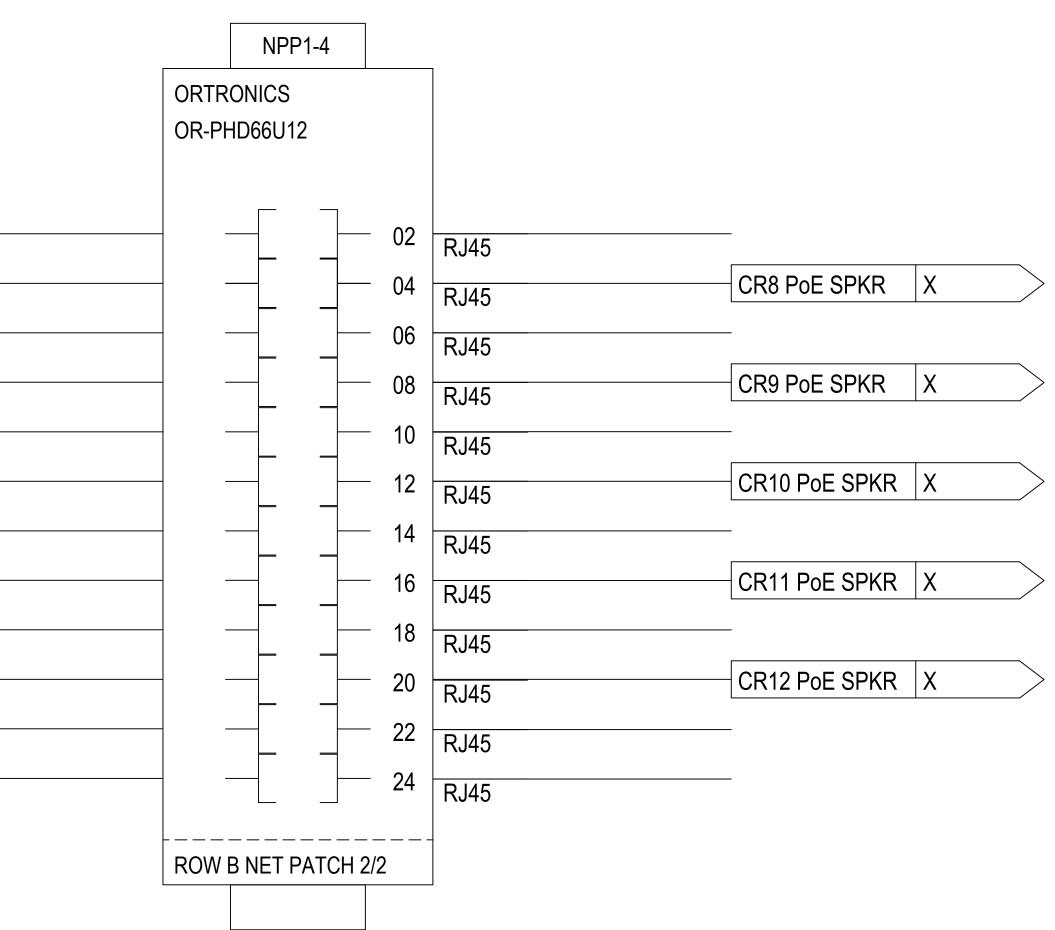




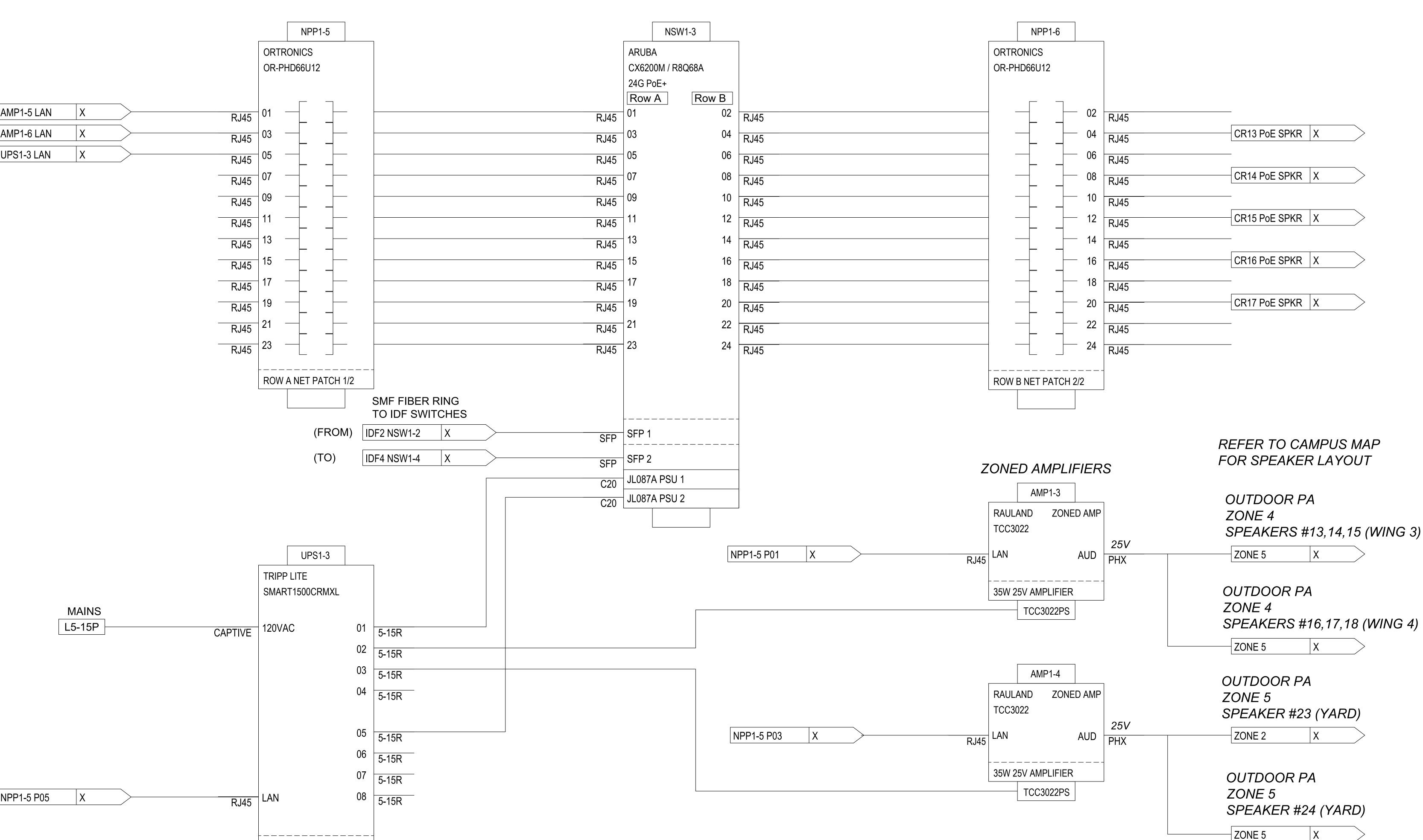


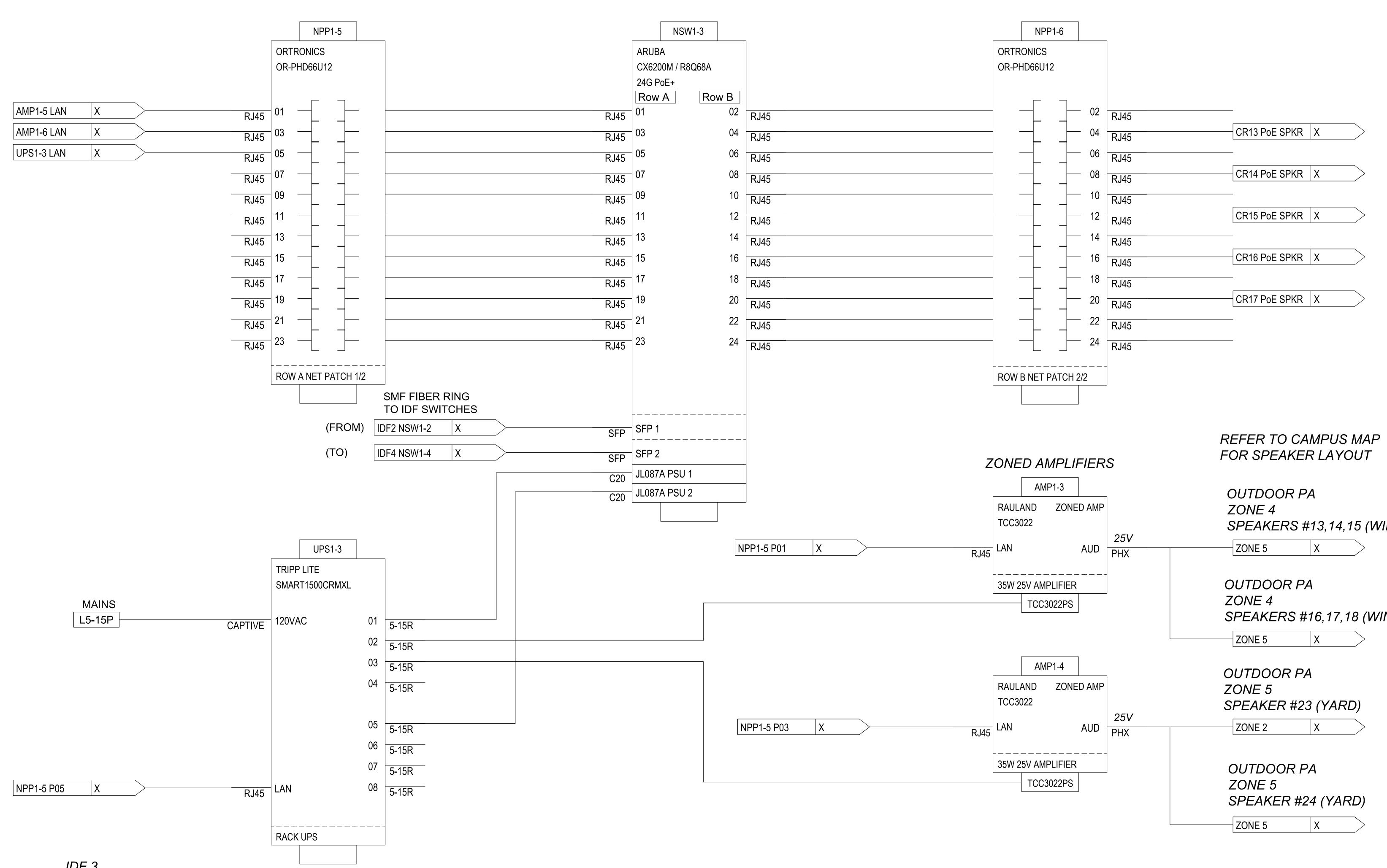
IDF 2

				ſ	NSW1-2		
				ARUBA			
				CX620	0M / R8Q68	A	
				24G Pc			
				Row	A F	Row B	
			RJ45	01		02	RJ45
			RJ45	03		04	RJ45
			RJ45	05		06	RJ45
			 RJ45	07		08	RJ45
			RJ45	09		10	RJ45
			 RJ45	11		12	RJ45
			RJ45	13		14	RJ45
			RJ45	15		16	RJ45
			RJ45	17		18	RJ45
			 RJ45	19		20	RJ45
			RJ45	21		22	RJ45
			RJ45	23		24	RJ45
IBER = SWI	RING TCHES						_
V1-1	X	\rightarrow	SFP	SFP 1			
V1-3	Х	\rightarrow	 SFP	SFP 2			
			C20	JL087A	NPSU 1		-
					A PSU 2		-
			C20				
				L			







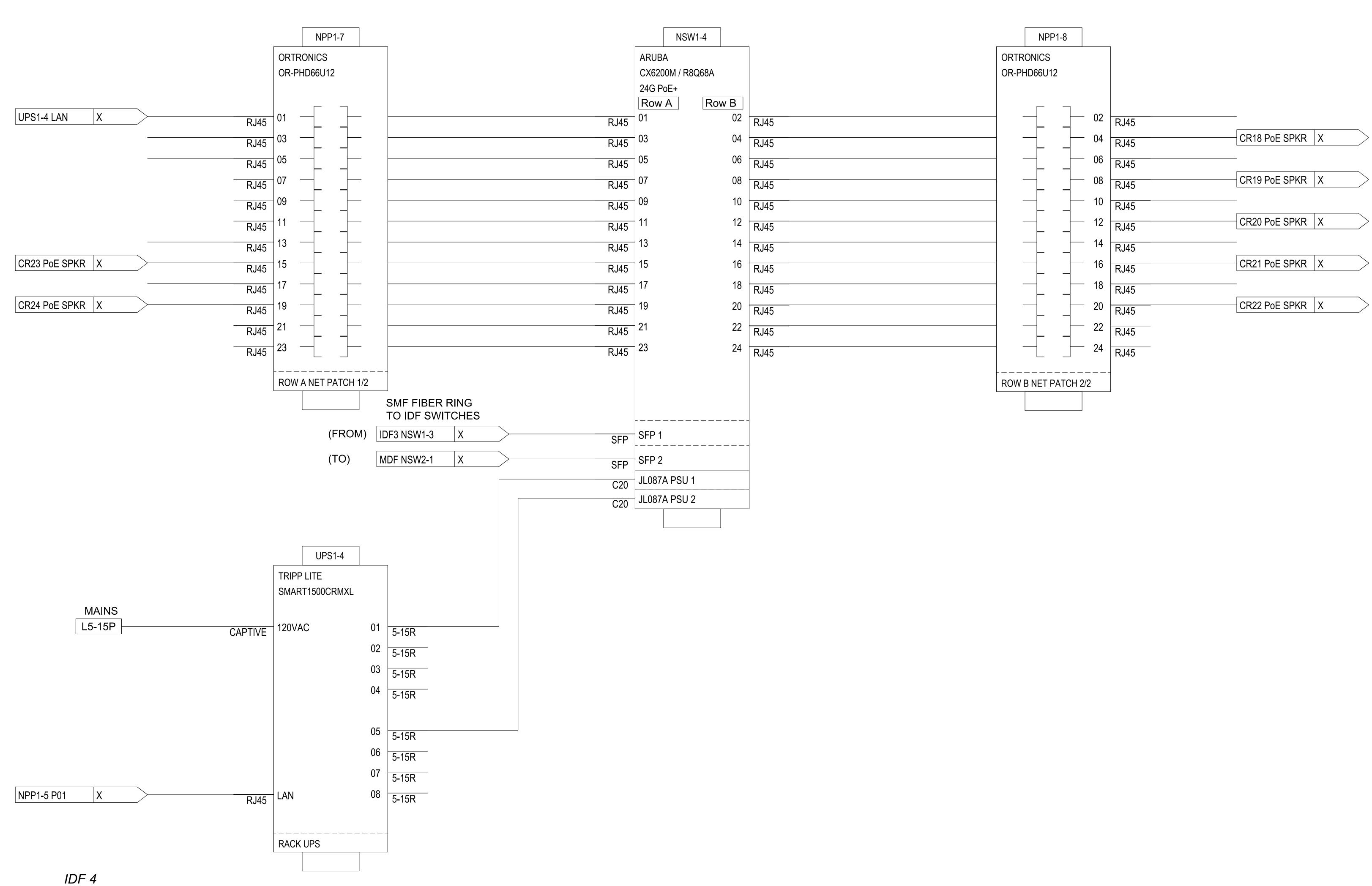























Guidepost 2121 N California Boulevard Suite 800 Walnut Creek, CA 94596 510.268.8373 www.guidepostsolutions.com WITH OFFICES IN CHICAGO DALLAS HONOLULU LONDON LOS ANGELES MIAMI NEW YORK SAN FRANCISCO SINGAPORE WALNUT CREEK WASHINGTON, D.C. SEAL: Ш S < N ЧD C Ο \bigcirc Ω Ш Ш ┣─ LEATAATA FLOYD ELEMENTARY SCHOOL 401 MCCLATCHY WAY SACRAMENTO, CA, 95818 Guidepost Solutions LLC. DISCLAIME THIS DESIGN INCLUDING SPECIFICATIONS, DRAWINGS, DETAILS AND DESIGN CONCEPTS IS THE PROPERTY OF Guidepost Solutions LLC, AND IS FURNISHED ON A CONFIDENTIAL BASIS, WITH THE EXPRESSED UNDERSTANDING THAT IT WILL NOT BE SOLD, COPIED, TRANSFERRED, OR USED FOR PURPOSES OTHER THAN INTENDED. ANY PROJECT DESIGN PACKAGE AND SPECIFICATIONS PROVIDED BY Guidepost Solutions LLC FOR THE PURPOSE OF CONSTRUCTION AND COORDINATION MAY NOT BE CHANGED WITHOUT THE EXPRESS WRITTEN CONSENT OF Guidepost Solutions LLC. MARK DATE DESCRIPTION 100% CD DATE: 05/19/2023 PROJECT NUMBER: 0148-464 SHEET TITLE: PA ELECTRONICS DETAILS SHEET: PA4.2